



OLA

Online Learning Agreement for WiWi-students

Viadrina International Affairs

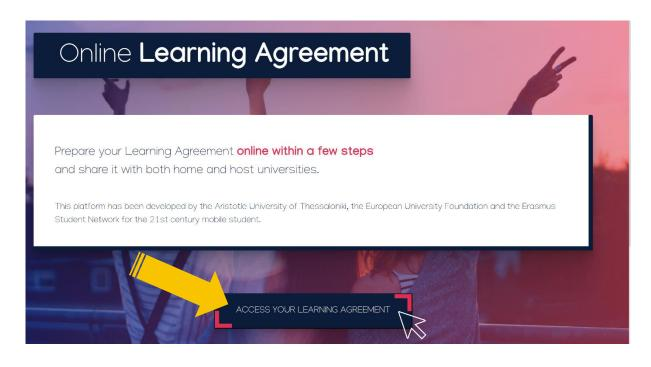


Dear students,

before you start, please think about the courses which you want to take at the partner university. Therefore, do specific research which module groups you would like them to be credited. If you are unsure about this, please contact Torsten Glase (outgoing-wiwi@europa-uni.de) for all WiWi courses and for all law courses (Recht und Wirtschaft | Wirtschaft und Recht) Katja Herzel (outgoing@europa-uni.de), for all MES students to Ruth Geiger (geiger@europa-uni.de) and for all MoDE students to Johanna Janotta (janotta@europa-uni.de), in order to fill in the OLA correctly.

EUROPA-UNIVERSITÄT VIADRINA FRANKFURT (ODER)

On the following website, you can create your OLA by clicking on "ACCESS YOUR LEARNING AGREEMENT".

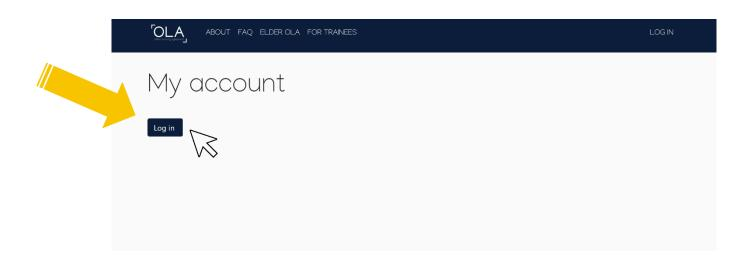


https://learning-agreement.eu/



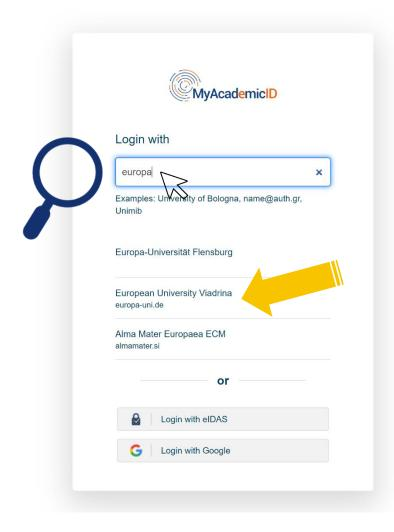


You log in





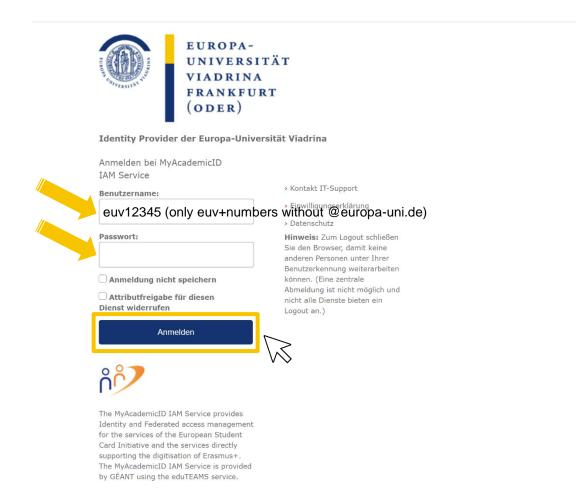
At "Login with" enter "**Europe**" and the Viadrina appears for you to choose





EUROPA-UNIVERSITÄT VIADRINA FRANKFURT (ODER)

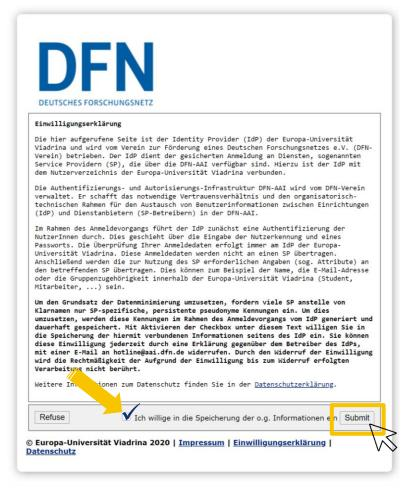
Here you enter your **euv-email address** as well as the corresponding **password**





EUROPA-UNIVERSITÄT VIADRINA FRANKFURT (ODER)

Declaration of consent from DFN. Please **tick** at the bottom and click "submit"





This picture appears. You click "Proceed to register"



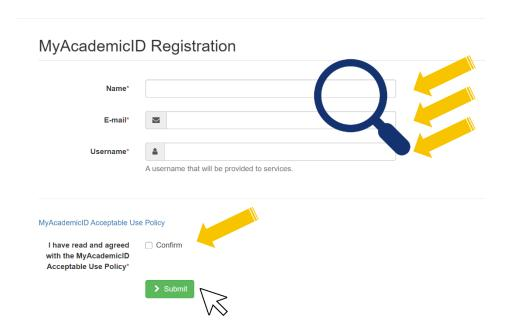


Please register here.

Name: your first and last name, e-mail: your Viadrina e-mail, username you can choose yourself, e.g.: mmustermann.

Please remember! Make a note of this data!

You go to "Confirm" and then "Submit"



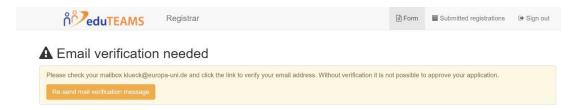
wiyAcademicii	D Registration
Name*	Max Mustermann
E-mail*	euv123456@europa-uni.de
Username*	a euv123456
tyAcademicID Acceptable Us	se Policy
I have read and agreed with the MyAcademicID Acceptable Use Policy*	se Policy Confirm

BEFORE

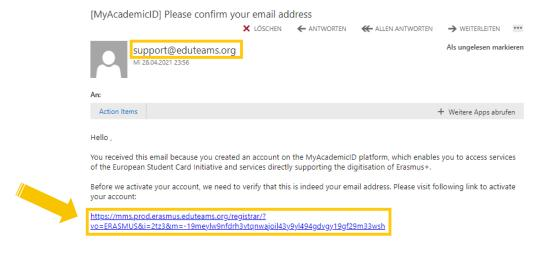
AFTER



You should now have **received an email**. Please **confirm the link** in this email. This could have ended up in the **junk mail box**.

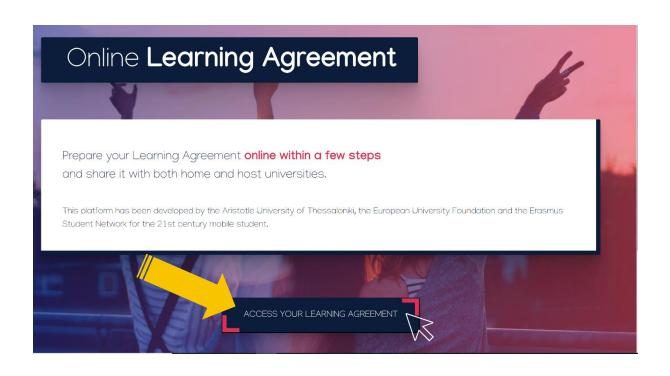


This is what the email looks like. Please **click on the link**. This completes the registration.





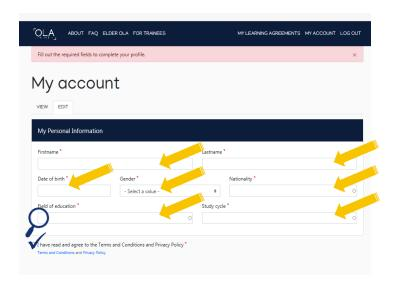
Go to "ACCESS YOUR LEARNING AGREEMENT". If you have just registered there, you are automatically logged in.

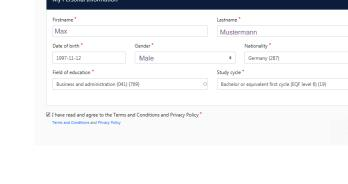




MY LEARNING AGREEMENTS MY ACCOUNT LOG OUT

Fill in your OLA-Account with **your personal data**, check the box and select "Save".

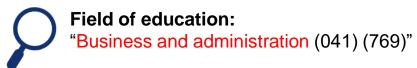




OLA ABOUT FAQ ELDER OLA FOR TRAINEES

Fill out the required fields to complete your profile.

My account



BEFORE

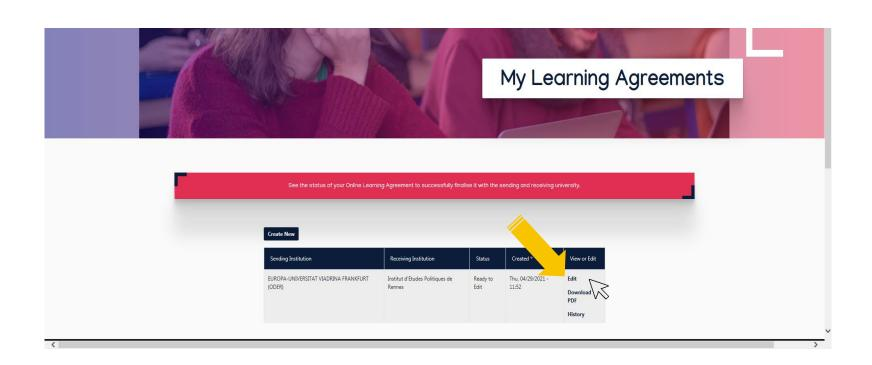
AFTER

Here you can see the actual Learning Agreement, the learning contract for the courses you want to take abroad. Please

click on "Create New"

EUROPA-UNIVERSITÄT

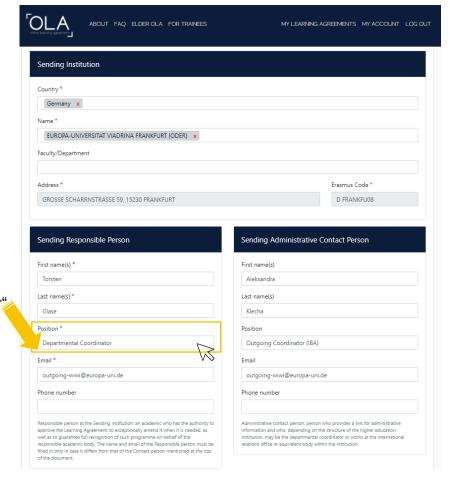
VIADRINA





Here you can see the responsible person from the Viadrina. This should already be filled in. The field which need be filled in is "position". Please enter "Departmental Coordinator" here.

Sending Institution

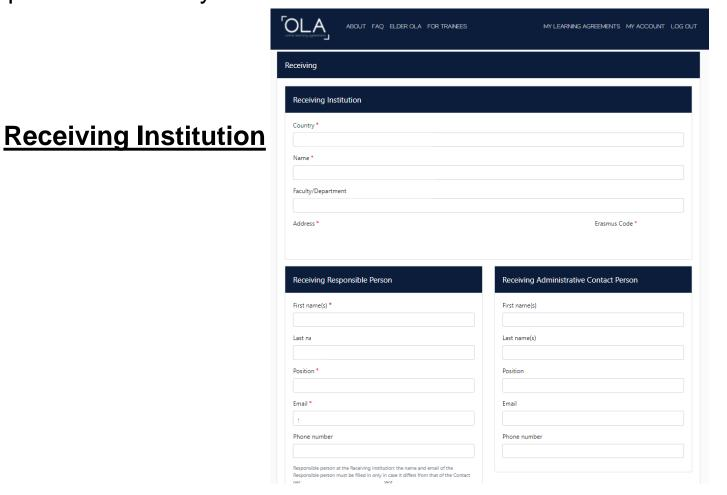


"Departmental Coordinator"



EUROPA-UNIVERSITÄT VIADRINA FRANKFURT (ODER)

Here you have to enter the responsible persons of the partner university.



If you do not yet have the data of the responsible persons at the partner university, please contact the partner university directly.

Planning the courses



Before you fill in the OLA, think carefully about the courses which you want to take abroad. It is important that these courses will be recognized at the Viadrina. Therefore, it is necessary that they can be assigned to the module groups.

You are also welcome to contact Torsten Glase before filling out the OLA regarding all planned WiWi courses (outgoing-wiwi@europa-uni.de), for Law courses (bei Recht und Wirtschaft | Wirtschaft und Recht) Katja Herzel (outgoing@europa-uni.de), for MES courses Ruth Geiger (geiger@europa-uni.de) and for MoDE courses Johanna Janotta (janotta@europa-uni.de).

EUROPA-UNIVERSITÄT
VIADRINA
FRANKFURT (ODER)

The expected courses that you would like to attend at the partner university must be noted here. These are assigned to the respective module groups / tracks (IBWL, BA-IBA, MA-IBA, WR / RW) of the Viadrina.

<u>Preliminary LA</u> Table A - Partneruni

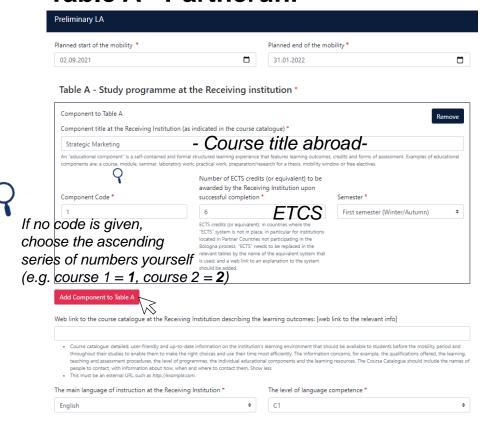
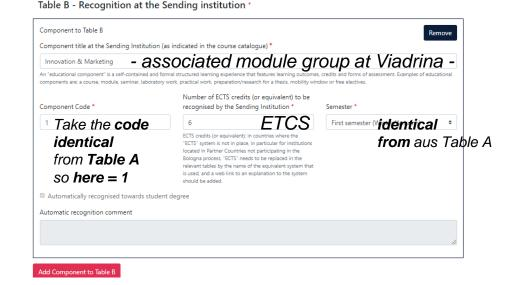


Table B - Viadrina



... more examples on the next pages



Further examples follow for clarification. Here you will find the respective module groups again.

Preliminary LA

Table A - Partneruni


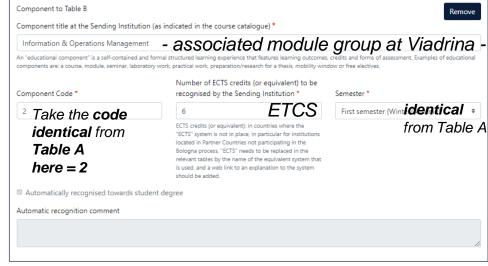


Table B - Viadrina



Add Component to Table B



Further examples follow for clarification.

Preliminary LA

Table A - Partneruni


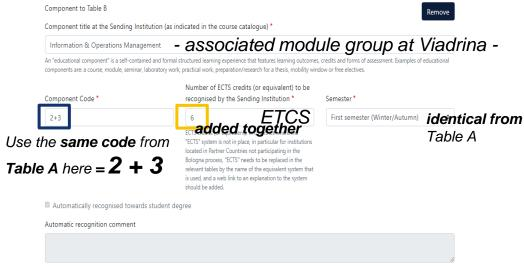
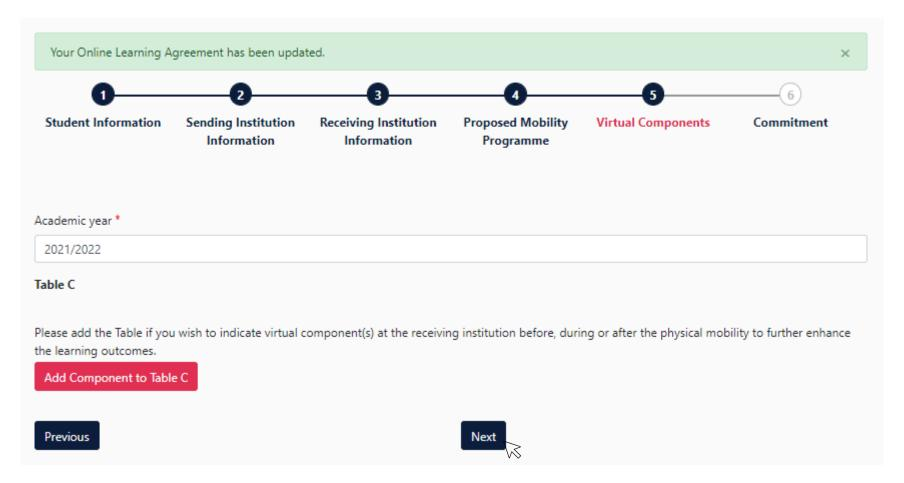


Table B - Viadrina



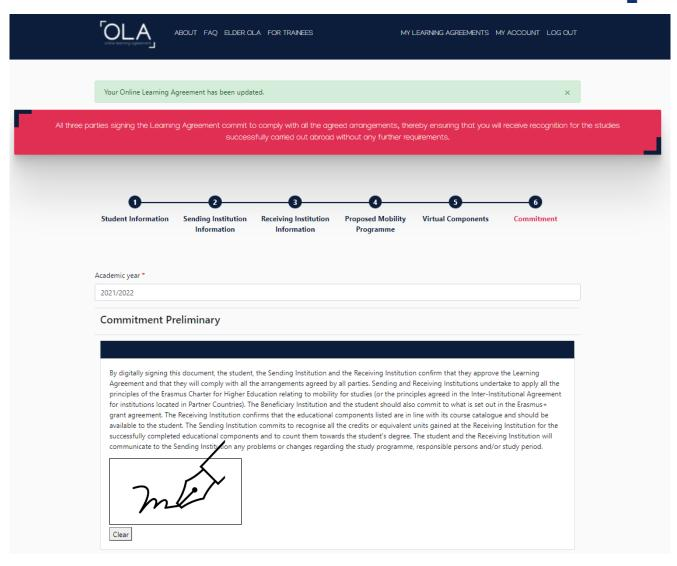
In Table C you enter <u>only</u> the courses that are to take place <u>online</u> (which you have already entered in Table 1 A). You fill them in according to the exact same scheme.







You sign the OLA



Next Steps



Now the OLA ends up at our office again and we can confirm or reject it. We would reject it if parts of the crediting cannot be recognized as desired. Then this should be discussed with Torsten Glase by email or personally, e.g. on the phone, so that you can then make the change in the OLA. As soon as it has been confirmed by you and us, it will be sent to the partner university.

You will always receive an email as soon as the status of the OLA changes, e.g. when it has been processed or confirmed by both us and the partner university.

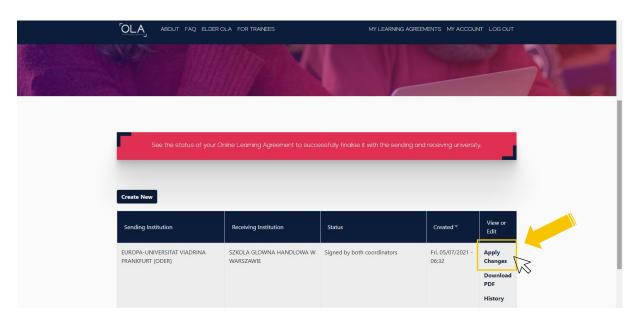
It is only complete when it has also been signed by the partner university.

DURING the mobility



During the stay abroad often changes are happening, that need to be covered in the learning agreement, for example when planned courses are overcrowded.

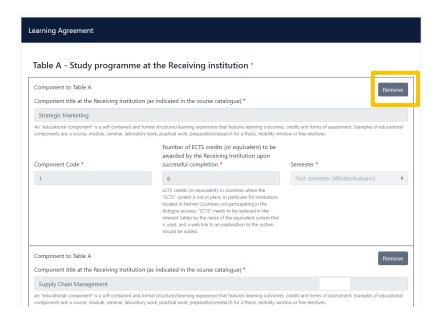
Please make any necessary changes here <u>learning-agreement.eu/dashboard</u>





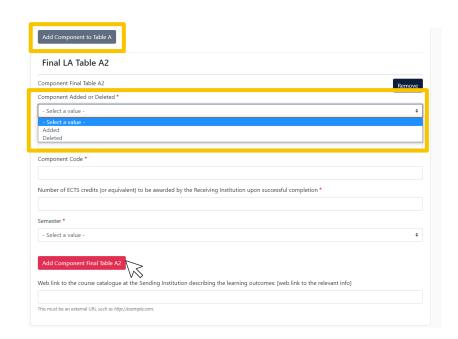
The partner university **courses to be changed** must be noted here

Table A2 - Partneruni



Final LA Table A2

- Deleted: Take information from Table A accordingly
- Added: Please continue the ascending series of numbers in the component code



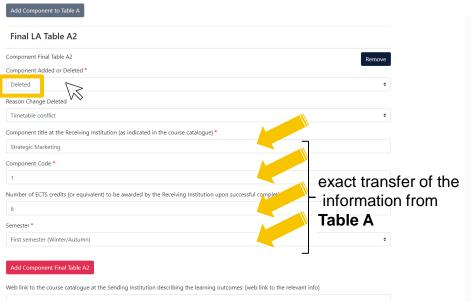
Add Component to Table A



Further examples follow for clarification

Example: Final LA Table A2

Deleted



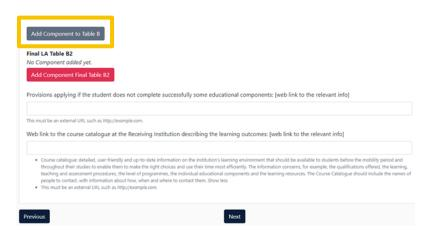
Added

Component Final Table A2		Remo	ove
Component Added or Deleted *			
Added			\$
Reason Change Added			
Substituting a deleted component			\$
Component title at the Receiving Institution (as indicated in the course catalogue) *		
International Management			
Component Code *			
4 continue th	e ascending serie:	s of numbers in the cc	mponent code
	awarded by the Receiving Institution upon suc		
6	, , ,		
Semester *			
First semester (Winter/Autumn)			‡
Add Component Final Table A2			
Veb link to the course catalogue at the Send	ng Institution describing the learning outcome	es: [web link to the relevant info]	
his must be an external URL such as http://example.com			
nis most be an external one such as map/yexample.com			



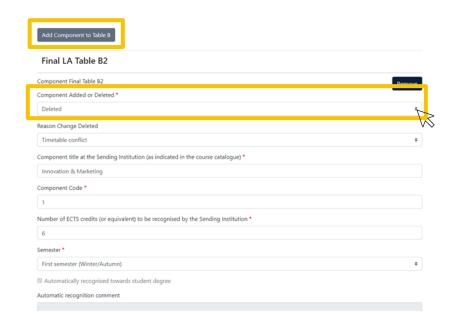
The courses to be changed or the corresponding modules at the Viadrina must be noted here

Table B2 - Viadrina



Final LA Table B2

- Deleted: Take information from Table A accordingly
- Added: Please continue the ascending series of numbers the component code






Further examples follow for clarification

Example: Final LA Table B2

Deleted

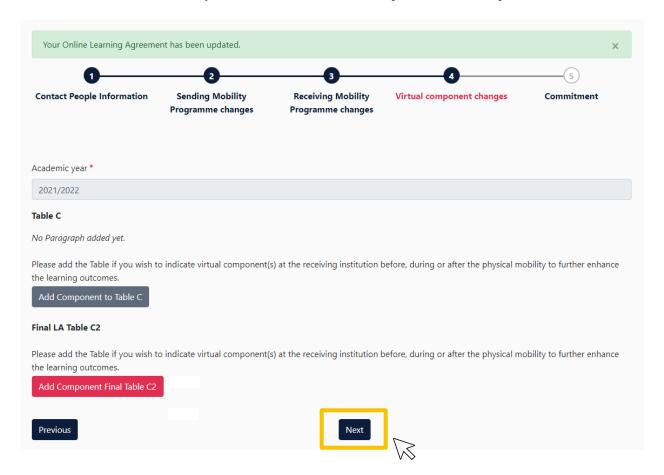


Added

Component Final Table B2		Remove	
Component Added or Deleted *			
Added		‡	
Reason Change Added			
Substituting a deleted component		+	
Component title at the Sending Institution (as indicated in the course catalogue)			
The Management Process			
Component Code *			
	mbers in the	comp	onent c
continue the ascending series of nu	mbers in the	comp	onent c
continue the ascending series of nu	mbers in the	comp	onent c
Component Code * 4	mbers in the	comp	onent c
Component Code * 4	mbers in the	comp	oonent c
Component Code Component Code Continue the ascending series of null Continue the ascending series of null Continue the ascending Institution Continue the Ascending Series of Null Continue the Ascending Institution Continue the Asce	mbers in the		oonent c
Component Code * 4	mbers in the		oonent c

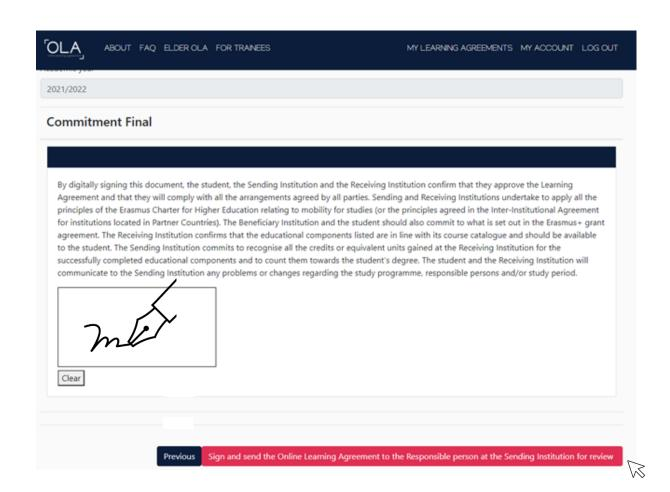


You do not have to fill in anything on this page. If you are taking courses that take place exclusively online, you must enter this here.





Sign the OLA



AFTER the mobility



After the stay abroad, a prompt recognition of grades is often desired. More information can be found here.

Questions about your recognition can be sent to outgoing-wiwi@europa-uni.de. For recognitions of the study programs MES and MoDE please contact the contact persons of your study program (contact data on the next page).



Your contact persons regarding the recognition

Torsten Glase

All WiWi BA and MA, Wirtschaft und Recht (for Business) outgoing-wiwi@europa-uni.de +49335 5534 2595

Katja Herzel

Law, Recht und Politik (for Law), Recht und Wirtschaft (for Law), Deutsch-Polnisches Jurastudium (BA/MA/mgr) outgoing@europa-uni.de +49335 5534 2593

Nicole Klück

Kuwi BA, Recht und Politik (for Politics) outgoing@europa-uni.de +49335 5534 2602

Ruth Geiger

MES

geiger@europa-uni.de +49335 5534 2822

Johanna Janotta

MoDE

janotta@europa-uni.de

+49335 5534 16 6781

All other Kuwi-MA programs: the respective responsible Examination Committee (or its representative):

https://www.europa-uni.de/en/internationales/Students/Outgoings/Exchange-studies/anerkennung/Anerkennung_KuWi/Master.html